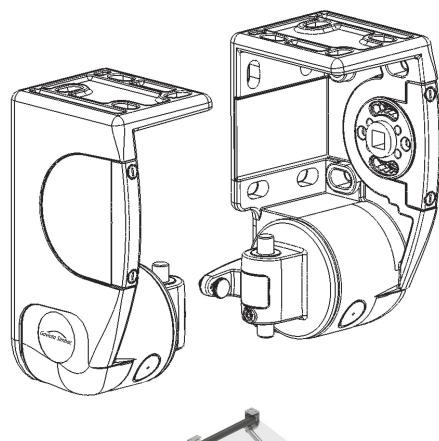
## Decolife G100 Light







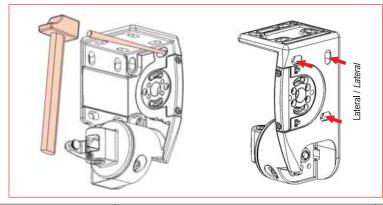




Techo / Ceiling

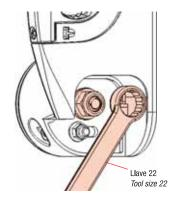
Colocar soporte en posición (abrir taladros en posición lateral).

Place the support in the position to be fixed (open holes for screws in lateral position).



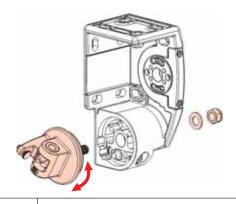
2 Preajuste tuerca central.

Pre-adjustment of central nut.



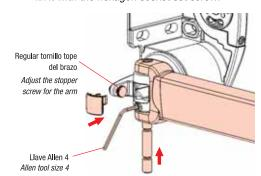
Si procede, colocar la redonda de regulación en la posición más próxima a la inclinacion deseada.

If necessary place the rounded arm support at the desired slope.

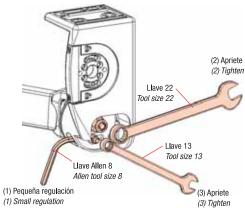


3 Acoplar brazo, centrar el eje en su orificio y fijarlo con el prisionero.

Fit the arm, locate the axle in its hole and fix it with the hexagon socket set screw.

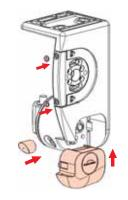


Ajuste y bloqueo. / Tighten and block.

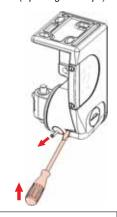


Colocación de tapas.

Placing the external caps

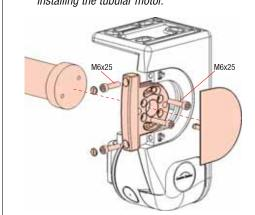


(Apertura de tapas) (Opening the caps)



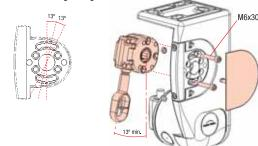
6a Instalación del motor.

Installing the tubular motor.



6b Instalación de máquina por interior.

Installing the gear in the inside.

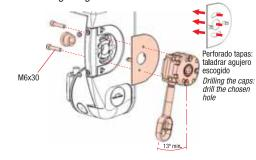


Nota: Máquina Ciclon pasante con tornillos M6x50 y con tuercas, Máquina G8 con tornillos M6x40,

Note: Long screw Ciclon gear with M6x50 screws and nuts. G-8 gear with M6x40 screws.

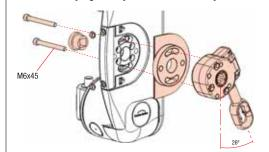
Instalación de máquina por exterior.

Installing the gear in the outside.



Nota: Máquina Ciclon pasante con tornillos M6x50 y con tuercas, Máquina G8 con tornillos M6x40,

Note: Long screw Ciclon gear with M6x50 screws and nuts. G-8 gear with M6x40 screws. Suplemento máquina cáncamo corto para montaje en balcón. Short eye gear adjustment for balcony use.



Nota: Máquina Ciclon pasante con tornillos M6x60 y con tuercas, Máquina G8 con tornillos M6x60.

Note: Long screw Ciclon gear with M6x60 screws and nuts. G-8 gear with M6x60 screws.

